

# 0906 Other High Power Device





# 850 nm High Power Tap Isolator Hybrid, 1/99, 5 W, PM

The isolator has very low insertion loss, high return loss, high isolation and high extinction ratio. It can be used for fiber sensor, fiber laser and compact fiber optical system.

## **FEATURES**

- High Return Loss
- Low Insertion Loss
- High Extinction Ratio
- · High Isolation

# **USE IN**

- Fiber Sensor
- Fiber Laser
- Compact Fiber Optical System

# Options for Working Axis

## Option 1, 2x1

Input→Output: Fast axis blocked Input→Tap: Both axis working

# Option 2, 2x1

Input→Output: Both axis working Input→Tap: Both axis working

#### Option 3, 2x1

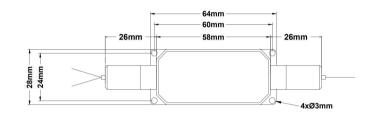
Input→Output: Both axis working

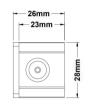
Input→Tap: PM to SM, Polarization Insensitive

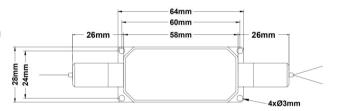
## Option 4, 2x1


Input→Output: SM to SM, Polarization Insensitive Input→Tap: SM to SM, Polarization Insensitive

## MECHANICAL DRAWING









## Option 5, 1x2

Input→Output: Fast axis blocked Input→Tap: Fast axis blocked

#### Option 6, 1x2

Input→Output: Fast axis blocked

Input→Tap: PM to SM, Polarization Sensitive

## Option 7, 1x2

Input→Output: SM to SM, Polarization Sensitive Input→Tap: SM to SM, Polarization Sensitive

Center Wavelength	850 nm
Operating Wavelength Range	±5 nm
Excess Loss	1.0 dB max.
Signal Tap Ratio	1±0.2% or Specified
Isolation	25 dB min.
Extinction Ratio	20 dB min.
Return Loss	50 dB min.
Power Handling	5 W max. or Specified
Peak Power for ns Pulse	10 kW or Specified
Tensile Load	5 N max.
Operating Temperature	+10°C to +50°C
Storage Temperature	0°C to +60°C

<sup>\*</sup> With connectors, IL is 0.3 dB higher, RL is 5 dB lower, and ER is 2 dB lower.

Order notes to our customers: The default parameters are as follows. For special needs, please contact sales.

- 1) Connector FC/APC, 900 um, 1 m by default for all devices except for high power devices.
- 2) Slow axis working, fast axis blocked, connector key is aligned to slow axis by default for PM devices.